





MASTERSONIC: Single units from 100 W to 100 kW MMM, Universal and Wideband Multifrequency Power Supplies

Multiple modulations operation: MMM technology MMM, Universal Ultrasonic Power Supplies are replacing all other types of constant or sweeping frequency power supplies for driving all kind of piezoelectric transducers, submersible transducers, bench top cleaners, Sonochemical reactors... bringing number of advantages and new options.

The MASTERSONIC program represents a brand new approach in <u>Sonic and Ultrasonic Power Supplies</u>. The <u>MASTERSONIC power supply equipment</u> is based on the <u>MMM Technology</u>, which enables producing high efficiency active power in wide-band sonic and ultrasonic vibrations, merging the state of the art of DSP and Power Electronics.








(OF)

(OW)

(IX)

IP 65-68 & NEMA 4 Generator Housings also available



Please visit our website for more details and have a look at our production line technology, or contact us directly with any inquiries.

MMM Power Supplies Family

OF, MMM Power Supplies



	- alokala - alokala		1		
Technical characteristics	MSG.300.OF	MSG.600.OF	MSG.1200.OF		
Main Supply Voltage	220/230 V; 50/60 Hz	220/230 V; 50/60 Hz	208 V to 240 V; 50/60 Hz (USA and EC)		
Max. Input Power	400 W	700 W	1300 W		
Non-modulated, carrier frequency range	19.020kHz ÷ 46.728 kHz	19.020kHz ÷ 46.728 kHz	19.020kHz ÷ 46.728 kHz (LF & HF models)		
Modulated acoustic frequency range	Wideband, from Hz to MHz	Wideband, from Hz to MHz	Wideband, from Hz to MHz		
Average Continuous Output Power	300 W	600 W	1200 W		
Peak Output (max. pulsed power)	1500 W	3000 W	6000 W		
Standard Options	RS232/485, PLC, all other analog and digital controls All internal protections included				
Output HF Voltage	~ 500 V-rms	~ 500 V-rms	~ 500 V-rms		
Dimensions (h x w x d)	170x150x150mm	250x150x150mm	230 x 160 x 370		
Weight	2 kg	3.6 kg	4 kg		

MasterSonic open frame generator modules (OF series) are designed for internal mounting in the control cabinets of Ultrasonic Systems. Such cabinets should be very well ventilated, protecting the generator module from excessive dust, moisture, and harmful chemical agents. The installation and electrical connections of the generator should be performed by a qualified specialist in electronics who is experienced in Power Ultrasonics. MSG.X00.OF is designed as a component part for integration into Ultrasonic systems. Therefore it is not equipped with a Power Supply ON/OFF switch. Make sure the Ultrasonic System you are assembling is provided with such switch. Please read manuals for more information. The most successful applications of OF generators are in Ultrasonic Cleaning.

Please read manuals for more information (click the link below): http://mastersonic.com/documents/mmm basics/mmm power supplies/msg-of-generators/

OW, MMM Power Supplies





Technical characteristics	MSG.300.OW	MSG.600.OW	MSG.1200.OW
Main Supply Voltage	220/230 V; 50/60 Hz	220/230 V; 50/60 Hz	208 V to 240 V; 50/60 Hz (USA and EC)
Max. Input Power	400 W	700 W	1300 W
Non-modulated, carrier frequency range	21.435kHz ÷ 40.560 kHz	21.435kHz ÷ 40.560 kHz	21.435kHz ÷ 40.560 kHz (LF, MF & HF models)
Modulated acoustic frequency range	Wideband, from Hz to MHz	Wideband, from Hz to MHz	Wideband, from Hz to MHz
Average Continuous Output Power	300 W	600 W	1200 W
Peak Output (max. pulsed power)	1500 W	3000 W	6000 W
Standard Options		C, all other analog and o ternal protections inclu	_
Output HF Voltage	~ 500 V-rms	~ 500 V-rms	~ 500 V-rms
Dimensions (h x w x d)	170x150x150mm	250x150x150mm	230 x 160 x 370
Weight	2 kg	3.6 kg	4 kg

All MSG modular ultrasonic generators, MSG X00.OW, utilize the MMM Technology and are constructed with an open frame design intended for integration into Ultrasonic Systems providing appropriate housing and protection. OW series generators have much higher frequency resolution than OF series generators, making them convenient when precise frequency settings are important. The MSG.X00.OW generators are intended mainly for application in ultrasonic materials processing. MasterSonic generator modules (OW series) are designed for internal mounting in the control cabinets of Ultrasonic Systems. Such cabinets should be very well ventilated, protecting the generator module from excessive dust, moisture, and harmful chemical agents. The installation and electrical connections of the generator should be performed by a qualified specialist in electronics who is experienced in Power Ultrasonics. MSG.X00.OW is designed as a component part for integration into Ultrasonic systems. Therefore it is not equipped with a Power Supply ON/OFF switch. Make sure the Ultrasonic System you are assembling is provided with such switch. Please read manuals for more information. Please read manuals for more information (click the link below): http://mastersonic.com/documents/mmm basics/mmm power supplies/msg-ow-generators/

IX, MMM Power Supplies



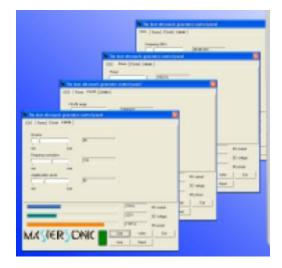
Technical characteristics	MSG.1200.IX	
Main Supply Voltage	208 V to 240 V; 50/60 Hz (USA and EC)	
Max. Input Power	1300 W	
Non-modulated, carrier frequency range	19.020kHz ÷ 46.728 kHz (LF, MF & HF models)	
Modulated acoustic frequency range	Wideband, from Hz to MHz	
Average Continuous Output Power	1200 W	
Peak Output (max. pulsed power)	6000 W	
Output HF Voltage	~ 500 V-rms	
Dimensions (h x w x d)	250mm x 150mm x 450mm	
Weight	10 kg	

MSG modular ultrasonic generators (MSG XXX.IX) utilize the MMM Technology and are constructed with a separate housing as an independent power supply of piezoelectric acoustic loads. IX series generators have maximum of available options of MMM technology (practically all of the best options of OF and OW series generators, including many new options), and can be operated by people without background in High Power Ultrasonics. IX series power supplies are also very convenient for challenging R&D projects, laboratory applications and other scientific projects. IX generators are fully protected against overloading and load short-circuits.

Please read manuals for more information (click the link below): http://mastersonic.com/documents/mmm basics/mmm power supplies/msg-ix-generators/

ACCESSORIES, INTERFACES, REMOTE, PLC AND PC CONTROLL TOOLS FOR ALL MMM GENERATORS





All Mastersonic, MMM generators can be controlled, being connected by RS485 link to a PC, using the software interface for enabling easy visual and multi-parameter control and settings.



Handheld Control Unit For manual control and settings



MMM-Link-2339 Adapter
RS485 / RS232C+software

MMM-Link-2339_16
Option RS485
Link extender16 generator

MMM-Link-2339_64
Option RS485
Link extender16 generator
Interface cable

STANDARD CARRIER FREQUENCY RANGES OF MMM GENERATORS

Frequency range	requency range OF		IX	
LF-range	17.5 kHz to 28.5 kHz	17.5 kHz to 28.5 kHz	17.5 kHz to 28.5 kHz	
Resolution (Hz)	freq-step = 3-30 Hz	freq-step = 1 Hz	freq-step = 1 Hz	
MF-range	19.020 kHz to 46.728 kHz	21.5 kHz to 40.5 kHz	19.02 kHz to 46.72 kHz	
Resolution (HZ)	freq-step = 3-30 Hz	freq-step = 1 Hz	freq-step = 1 Hz	
HF-range	24 kHz to 45 kHz	24 kHz to 45 kHz	24 kHz to45 kHz	
Resolution (Hz)	freq-step = 3 - 30 Hz	freq-step = 1 Hz	freq-step = 1 Hz	

Also available single Power Supply units until 100 kW



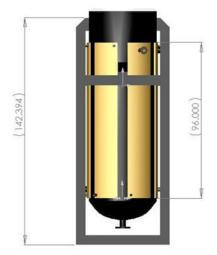


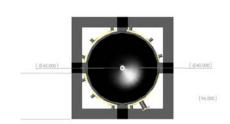
PS Cabinet





PS Programming Interface and Display





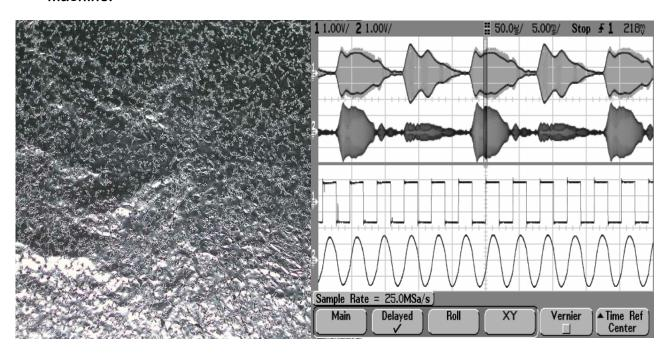
15 kW acoustic load (Extractor: H = 3.6 m, OD = 1 m)

MMM SONIC & ULTRASONIC CLEANING & LIQUID PROCESSING

MMM Technology: Multifrequency, Multimode, Modulated Sonic & Ultrasonic Technology

No other manufacturer has yet achieved and matched MMM exciting standards in precision cleaning. MMM is not only more efficient and effective than any other ultrasonic cleaning technology, it is UNIQUE.

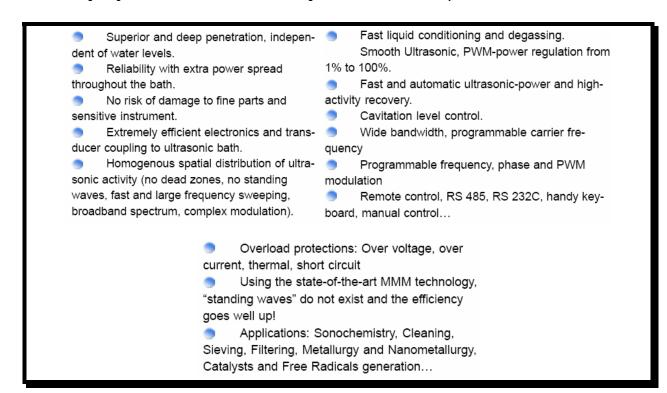
Seeing is the believing! Try the aluminum foil test for yourself! Place the foil sample into our ultrasonic bath and hold the foil for approx. 5 -10 seconds and you'll discover why there's simply no comparison with any other conventional ultrasonic cleaning machine.



Left: Perfectly, uniformly perforated aluminum foil, after 5 to 10 seconds of exposure to MMM ultrasonic vibrations in an ultrasonic cleaner. Frequency Range: From Hz to MHz; From Infrasonic to Supersonic. Right: Load current and voltage shapes (modulated and carrier).

- Superior and deep penetration, independent of water levels.
- Reliability with extra power spread throughout the bath.
- Even distribution of ultrasonic energy throughout the liquid gives uniform and thorough cleaning of the surface without the risk of damage to fine parts and sensitive instrument.

- Extremely efficient electronics and transducer coupling to ultrasonic bath (overall approx. 95% efficiency) eliminates or reduces the additional need for heating.
- Spatial distribution of ultrasonic activity inside of a cleaning liquid is homogenous (no dead zones, no standing waves, fast and large frequency sweeping, broadband spectrum, complex modulation).
- Cleaning solvents, detergents and additives can be significantly reduced, or even eliminated because of the very high cleaning activity of the acoustic broadband spectrum.
- Cleaning time can be several times shorter comparing to traditional ultrasonic cleaning technology.
- Fast liquid conditioning and degassing because of very large regulating zone between maximal and average ultrasonic power and because of the ability to switch instantaneously between acoustic spectrums.
- Smooth Ultrasonic, PWM-power regulation from 1% to 100%. Ultrasonic energy can be easily adjusted in order to clean very fine and sensitive parts



Benchtop ultrasonic cleaning systems

MMM CLEANING & LIQUID PROCESSING TANKS

Wideband multifrequency systems for Liquid Processing, Cleaning and Sonochemistry: MMM technology (Operated with Mastersonic Power Supplies)







- Constant output power independent of fluid level, temperature and load
- Specialized impulse and sweep mode drive powerful and uniform cavitation
- Wide range of tank capacities and accessories
- Electrical Source 110/120V, 220/240V
- Fabricated from cavitation resistant stainless steel 316L for inner tank, SS 304 for outer cover
- 20 micron hard chrome plated transducer plate
- Protected against dry running (without loading)
- Degas function
- Linear power control (0 to 100%)
- · Accessories available: Tank cover, basket, drain valve
- Optional heater with analog or digital control
- Excellent for Sonochemistry, Cleaning, Nano-Powders Technologies, General Laboratory Applications...
- High density and uniform cavitation, no standing waves (From Hz to MHz)
- Since the cavitation occurs uniformly and omni directionally, sonic and ultrasonic energy distribution in the tank is very uniform, creating excellent cleaning and liquid processing effects
- Superior and fast cleaning effects compared to traditional systems
- Anti-corrosion (cavitation resistant, SUS314 and 316L & 20 microns hard Cr plating)
- MMM (multifrequency) concept prevents creation of standing waves, resulting that the surfaceerosion damage is much lower than that of traditional tanks, operating on constant frequency.

Specifications

Part number:	BCT-Y-40	BCT-Y-60	BCT-Y-80	BCT-Y-100	BCT-Y-120	BCT-Y-150	BCT-Y-240
INTERNAL DIMENSIONS (W)X(L)X(H)	200x380x250 8"X15"X10"	280x380x300 11"X15"X12"	300x380x410 13"X15"X16"	380x410x460 15"X16"X18"	330x530x510	430x530x510 17"X21"X20"	580x530x560 23"X21"X22"
OVERALL DIMENSIONS (W)X(L)X(H)	280x460x360	360x460x410 14"X18"X16"	<u> </u>	<u> </u>	<u> </u>	510x610x610 20"X24"X24"	660x610x660 26"X24"X26"
OUTPUT POWER (watt)	400	600	800	1000	1200	1500	2400
FLUID CAPACITY (liter)	19	32	51	70	89	117	174
HEATER	230V, 4A/1KW	230V, 5A/1KW	230V, 9A/2KW	230V, 13A/1KW	230V, 14A/1KW	230V, 18A/1KW	230V, 21A/1KW


(BCT = Benchtop Cleaning Tank)

Accessories: Tank Cover, Basket, Drain Valve

Immersible box-type ultrasonic cleaning arrays

Box type immersible ultrasonic cleaning transducers for high power ultrasonic systems including MMM multifrequency wideband sonic and ultrasonic technology.





Types: MPI-ITB-28 and MPI-ITB-40

Submersible Ultrasonic Transducer follows traditional design configurations for submersible transducer systems.

- Welded case fabrication in a special stainless steel alloy extends operational life
- High grade PZT elements provide high ultrasonic cavitation
- Flexible stainless steel hose
- Available with base or side mount fixing
- Suitable for retro installation in existing cleaning tanks
- Produced in standard sizes or to special order dimensions
- The cleaning results are increased with the effective transducer arrangement
- Cr-plating increases total operating life and durability against cavitation.
- Uniform ultrasonic energy distribution and excellent cleaning effects
- Corrosion free and water proof design
- High quality transducer cases (SUS 306, SUS 316L)
- Strong transducers' bolt & adhesive type bonding
- Available frequencies: 28 KHz, 40 KHz, 68 KHz, 80 KHz, 120 KHz etc.
- General use cleaning and liquid processing transducers. Many models available
- MPI-ITB-28: Central operating frequency 28 kHz
- MPI-ITB-40: Central operating frequency 40 kHz
- Good for applications in MMM technology, and in constant frequency applications
- Continuous operating power: Different models from 300 W to 1500 Watts
- Best results will be achieved with Mastersonic, MMM power supplies.

Application

Used wherever sufficient space is available for the installation of submersible transducers.

Construction

The hermetically sealed, welded fabricated enclosure can be easily fitted to the base or side of a suitable tank using stainless brackets or hooks. The electrical connection is achieved by a flexible stainless steel hose. The free end of the hose should project above the liquid level and terminate in a clamp connector box. Screened high frequency cable is then used as the connection to the generator. The distance between the submersible transducer and the generator can be up to 30 m.

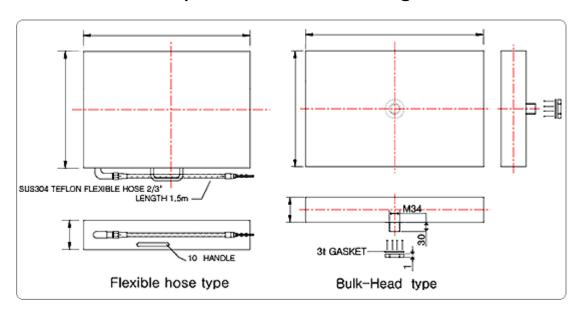
Output Frequencies

Submersible transducers working at 28 kHz are ideal for general purpose cleaning. The higher frequencies of 40, 80 and 120 kHz are more used for smaller or more sensitive items.

Model sizes available

Contact us to get more information about the special sizes made to suit customer specifications.

Specification for ordering



<u>Standard Integrated Plate Transducer Specifications (Other dimensions available on request)</u>

MODELS:							
MPI-ITB-28	4010	6020	6021	1230	1231	1232	1233
MPI-ITB-40							
POWER	400 watt	600 watt		1200 watt			
DIMENSIONS	190x330	360x280	270x410	290x440	270x490	370x330	400x550
ACTIVE AREA	190x290	360x240	270x370	290x400	270x450	370x290	400x510
MATERIAL	SUS304, Hard-Cr plating (OPTION: SUS316L)						
TRANSDUCERS	8~9 pcs	12~14 pcs		24~28 pcs			

(ITB = Integrated Transducers Box)





Types: MPI-IPT-28 and MPI-IPT-40

Integrated Plate Ultrasonic transducers are generally used where space considerations restrict the installation of submersible transducers.

- Case fabrication in stainless steel alloy extends operational life
- High grade PZT elements provide high ultrasonic cavitation
- Can be supplied in different dimensions based on a repeat of 30 mm
- Available in 25, 40, 80 and 120 kHz
- General use cleaning and liquid processing transducers. Many models available
- MPI-IPT-28: Central operating frequency 28 kHz
- MPI-IPT-40: Central operating frequency 40 kHz
- Good for applications in MMM technology, and in constant frequency applications
- Continuous operating power: Different models from 300 W to 1500 Watts
- Best results will be achieved with Mastersonic, MMM power supplies

Construction

Integrated Plate transducers do not require space within the cleaning tank. The plates are mounted over an aperture cut in the tank wall and the radiating surface is in direct contact with the cleaning medium.

Output

Integrated Plate transducers are available to operate in the 28 kHz frequency band for general purpose cleaning and in the 40, 80 and 134 kHz band for smaller or more sensitive items.

Models

<u>Contact</u> us to get more information about the special sizes made to suit customer specifications.

Inclusions

Welded steel frame, sealing gasket, fixing screws.

MPI Model number:	IPT- 4012	IPT- 6020	IPT- 6021	IPT- 1231	IPT- 1232
EFFECTIVE POWER	400W	60	ow	120	ow
ACTIVE AREA(BxF)	360x270	420x300	540x210	800x210	900x190
PLATE MATERIAL	SS-3	316L (opti	on: HARD	-Cr PLATI	NG)
TRANSDUCER ELEMENT	8-9PC	12-14PC		24-28PC	
ACCESSORY	M6x20 SS BOLT, WASHER, TEFLON PACKING				

(IPT = Integrated Plate Transducer)

MMM TUBULAR TRANSDUCERS: Wideband transducer arrays

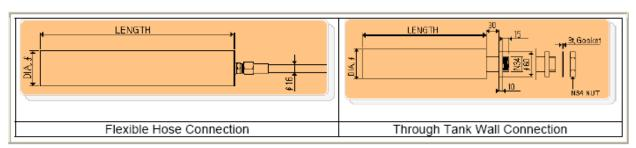


Types: MPI-ITT-28 and MPI-ITT-40

- MMM Tubular Submersible Transducers are operated with Mastersonic Power Supplies.
- General use cleaning and liquid processing transducers.
- Good for applications in MMM technology, and in constant frequency applications
- Continuous operating power: Different models from 300 W to 1500 Watts
- Best results will be achieved with MMM generators
- Excellent for Sonochemistry, Cleaning, Waste Waters Processing, Filtering, Nano Powders Technologies, Catalysts and Free Radicals Creation...
- Original and unique design (patent pending),
- High density and uniform cavitation, no standing waves (From Hz to MHz)
- Since the cavitation occurs uniformly and omni directionally, all around the MMM tube, sonic and ultrasonic energy distribution in the tank is very uniform, creating excellent cleaning and liquid processing effects. Strong even cavitation along the entire tube length.
- Superior and fast cleaning effects
- Corrosion free, water proof design: This submersible transducer array is constructed of stainless steel with Hard-Cr plating (cavitation resistant, SUS304 and 316L & 20 microns hard Cr plating).
- MMM (multifrequency) concept prevents creation of standing waves, resulting that the surface-erosion damage is much lower than that of traditional transducers, operating on constant frequency.
- When driven by an MMM generator its unique construction and shape stimulate a full range of wideband harmonic frequencies and ultrasonic effects in liquid.
- The output power of MMM tubular transducers is not significantly affected by immersion depth, capacity of a bath or sonoreactor, load and liquid temperature variations, pressure...
- A tubular shape and number of available lengths makes it easy to install or place very simply in every available tank or reservoir. MMM tubular transducer is radiating omnidirectionally on its integral external surface, without creating standing-waves inactivity.
- Compared to conventional submersible transducers MMM tubular transducers have several times longer operating life.
- Available in 600 W, 900 W, 1200 W, 1500 W, and higher on custom order.
- The Flexible Hose version allows the Tube Transducer to be submersed in any tank configuration, in any position (vertical, horizontal, diagonal), and may be easily moved form tank to tank.
- The Through Tank Wall version allows for secure and fixed mounting to a tank wall or base in any position (vertical, horizontal, diagonal).

 Many models available: MPI-ITT-28: Central operating frequency 28 kHz, MPI-ITT-40: Central operating frequency 40 kHz

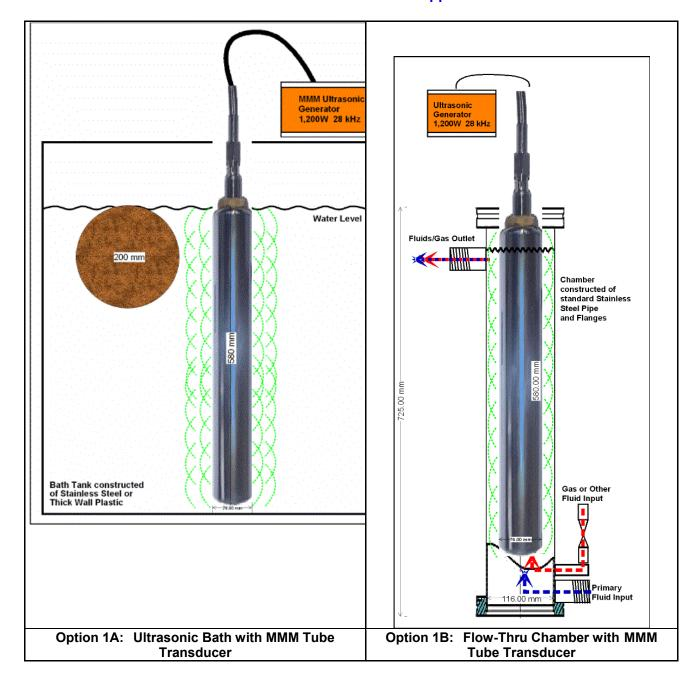
Specification for ordering



MPI-MODEL	ITT-28-600	ITT-28-900	ITT-28-1200	ITT-28-1500
POWER	600 watt	900 watt	1200 watt	1500 watt
FREQUENCY	28 KHz	28 KHz	28 KHz	28 KHz
DIMENSION	Ø 76.3 x L 310 mm	Ø 76.3 x L 460 mm	Ø 76.3 x L 580 mm	Ø 76.3 x L 680 mm
MODEL	ITT-40-600	ITT-40-900	ITT-40-1200	ITT-40-1500
POWER	600 watt	900 watt	1200 watt	1500 watt
FREQUENCY	40 KHz	40 KHz	40 KHz	40 KHz
DIMENSION	Ø 60.5 x L 310 mm	Ø 60.5 x L 460 mm	Ø 60.5 x L 580 mm	Ø 60.5 x L 680 mm

(ITT = Integrated Tubular Transducer)

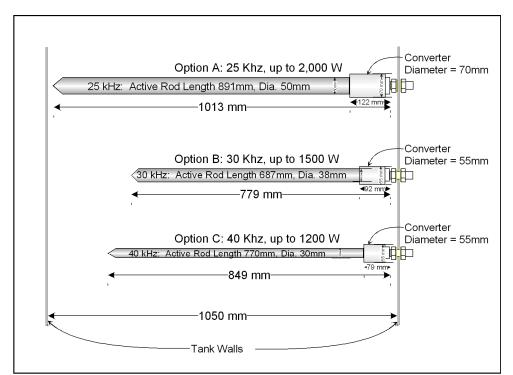
MMM Tube Transducer Possible Applications



<u>Sonopush Mono Ultrasonic Transducer</u> (Constant operating frequency)

The Sonopush Mono ultrasonic transducer is a major development in the generation of ultrasound.

- Solid titanium alloy radiator provides highest durability
- 360 degree radiating field provides omnidirectional energy and minimum dead-spot area
 - High efficiency exceeds 95 %
- Particularly suitable for cleaning under vacuum or high pressure, sonoradiation of reagents and general Sonochemistry
- When used with Sonopower generators, Sonopush transducers are safe under dry-run conditions
 - Small footprint
 - Simple retrofit to existing tank systems
 - Available in 25, 30 and 40 kHz operating frequencies
 - Ultrasonic Power Supplies for Sonopush Mono single-probe systems are well optimized to deliver very high ultrasonic energy into a liquid load, being fully protected against all accidental and over-loading situations.





Picture of Converter Housing and Through Tank Wall Mounting Option. Standard length for external Stainless steel hose is 2.5 meters. Many options available.

Applications

A small footprint makes the Sonopush Mono transducer eminently suitable for retro-fitting to existing cleaning tank systems, even where these tanks were not designed for ultrasonic operation. Apart from use as in conversational cleaning systems, the Sonopush Mono can be used in vacuum, high pressure and Sonochemistry applications. The Sonopush Mono submersible transducers, used in conjunction with Sonopower generators, are totally dry-run-proof. Even fluid excess pressures up to 10 bar do not require extra protective measures to be taken.



Effectiveness

Sonopush Mono submersible transducers radiate energy in omnidirectional mode. Standing waves are thus less likely to develop and uniform activity within a volume of fluid is attainable at an efficiency better 95 %.

Operational Safety

Sonopush Mono transducers are machined from high quality titanium alloy. Improvements over other transducers and the use of a lower number of seals have resulted in better operational safety, longer life and a lower inadvertent damage risk.

Sonopush Mono 25 kHz

		Active		
		Element	Total	Rod Diameter:
Watt	kHz	Lenght A:	Lenght B:	Active/Non-Active
600	25 kHz	198 mm	320 mm	50/70
600	25 kHz	297 mm	419 mm	50/70
1000	25 kHz	297 mm	419 mm	50/70
1000	25 kHz	396 mm	518 mm	50/70
1000	25 kHz	495 mm	617 mm	50/70
1200	25 kHz	495 mm	617 mm	50/70
1500	25 kHz	495 mm	617 mm	50/70
1500	25 kHz	594 mm	716 mm	50/70
1500	25 kHz	693 mm	815 mm	50/70
2000	25 kHz	891 mm	1013 mm	50/70
2000	25 kHz	1089 mm	1211 mm	50/70
2000	25 kHz	1287 mm	1409 mm	50/70

Sonopush Mono 30 kHz

			·· · —	
600	30 kHz	270 mm	362 mm	38/55
600	30 kHz	354 mm	446 mm	38/55
1000	30 kHz	437 mm	529 mm	38/55
1000	30 kHz	520 mm	612 mm	38/55
1000	30 kHz	604 mm	696 mm	38/55
1200	30 kHz	604 mm	696 mm	38/55
1500	30 kHz	687 mm	779 mm	38/55

Sonopush Mono 40 kHz

300	40 kHz	201 mm	280 mm	30/55
500	40 kHz	264 mm	343 mm	30/55
750	40 kHz	391 mm	470 mm	30/55
1000	40 kHz	517 mm	596 mm	30/55
1200	40 kHz	770 mm	849 mm	30/55

Sonopush Ultrasonic Transducer

The Sonopush "Push-Pull" ultrasonic transducer is a major development in the generation of ultrasound - the modern transducer for demanding cleaning and Sonochemistry applications.

- Solid titanium alloy radiator provides highest durability
- 360 degree radiating field provides omnidirectional energy and minimum deadspot area
- High efficiency exceeds 95 %
- Particularly suitable for cleaning under vacuum or high pressure, sonoradiation of reagents and general Sonochemistry
- When used with Sonopower generators, Sonopush transducers are safe under dryrun conditions
- Small footprint
- Simple retrofit to existing tank systems
- Available in 25, 30 and 40 kHz operating frequencies
- Ultrasonic Power Supplies for Sonopush single-probe systems are well optimized to deliver very high ultrasonic energy into a liquid load, being fully protected against all accidental and over-loading situations.



Applications

Apart from use as in conversational cleaning systems, the Sonopush can be used in vacuum, high pressure and Sonochemistry applications. The Sonopush transducers, used in conjunction with Sonopower generators, are totally dry-run-proof. For fully-immersible transducers see the Sonopush Mono range.

Effectiveness

Sonopush Mono submersible transducers radiate energy in omnidirectional mode. Standing waves are thus less likely to develop and uniform activity within a volume of fluid is attainable at an efficiency better 95 %.

Operational Safety

Sonopush transducers are machined from high quality titanium alloy. Improvements over other transducers have resulted in better operational safety, longer life and a lower inadvertent damage risk.

Sonopush (Push-Pull) 25 kHz

Watt	kHz	Active Element Lenght A:	Total Lenght B:	Rod Diameter: Active/Non-Active
600	25 kHz	198 mm	438 mm	50/70
600	25 kHz	297 mm	537 mm	50/70
1000	25 kHz	297 mm	537 mm	50/70
1000	25 kHz	495 mm	735 mm	50/70
1200	25 kHz	396 mm	640 mm	50/70
1500	25 kHz	495 mm	735 mm	50/70
1500	25 kHz	693 mm	933 mm	50/70
1500	25 kHz	891 mm	1131 mm	50/70
2000	25 kHz	891 mm	1131 mm	50/70
2000	25 kHz	1089 mm	1329 mm	50/70
2000	25 kHz	1287 mm	1527 mm	50/70

Sonopush (Push-Pull) 30 kHz

	٠٠. ١٠		.,	
600	30 kHz	270 mm	456 mm	38/55
600	30 kHz	354 mm	540 mm	38/55
1000	30 kHz	437 mm	623 mm	38/55
1000	30 kHz	520 mm	706 mm	38/55
1200	30 kHz	604 mm	790 mm	38/55
1500	30 kHz	687 mm	873 mm	38/55

Sonopush (Push-Pull) 40 kHz

300	40 kHz	201 mm	367 mm	30/55
500	40 kHz	264 mm	430 mm	30/55
750	40 kHz	391 mm	557 mm	30/55
1000	40 kHz	517 mm	683 mm	30/55
1200	40 kHz	770 mm	936 mm	30/55

<u>SONICATORS</u>

In combination with our fixed frequency generators we offer a wide range of acoustic elements to meet all of your high power Sonicator / Homogenization needs. Using advanced digital generator technology we have set a new standard in high power liquid processing.

The new generator design offers new capabilities in tracking shifts in the center operating frequency. Normal generators are unable to manage even minor shifts (30 Hz to 100 Hz) when probes become de-tuned due to cavitation wear. Our systems can track simple probes over a very large frequency range of \pm 500 Hz, a 1,000 Hz window in some cases. That means extended probe life, more reliable operation, and less maintenance.

Our converters feature a sealed front mass interface with upper air cooling ports for continuous operations. Boosters are available in titanium or aluminum, with or without mounting rings. Probes may be constructed to your specifications. Standard probes are made of high grade titanium in diameters up to 60 mm

Applications include:

- Sonoreactors
- Homogenization
- Emulsification
- Dispersion of solids in liquid
- Disruption of bacterial cells, viruses and spores
- Acceleration of chemical and enzymatic reactions
- Liquids degassing
- Liquid Processing in static or flow cell chambers.
- Laboratory or industrial applications.

Key Features

- Industries highest power delivery to the probe in liquids. Standard power supply options:
 - o 300 watts
 - o 600 watts
 - o 1,200 watts
 - o 2,000 watts
 - o 3,000 watts
 - o Higher power on special order
- Available in 20 kHz, 30 kHz, 35 kHz, 40 kHz, and custom frequencies on special order.
- Variable Probe Diameters:
 - o 3mm (1/8") or smaller on special order
 - o 6mm (1/4")
 - o 13mm (1/2") (with or without replaceable tip)
 - o 25mm (1")
 - o 38mm (1 1/2")
 - o 50mm (2")
 - Larger or any custom size on special order

- Half or Full Wave Probes
- Boosters in Standard Gain (0.4, 0.5, 0.6, 1.0, 1.25, 1.5, 1.75, 2.0, 2.5) or custom ratios on special order.

High Power Piston Probe SONICATOR

- 20 kHz Fixed frequency
- 2,000 watts max
- Booster Ratio 1:2.0
- Full-wave Probe (titanium)
 - o Diameter = 50mm
 - Length = 250 mm
- Very high axial energy produces strong cavitation and acoustic power for mixing, homogenization, flock & particle breakdown.
- New probe design also provides high radial energy for strong cavitation along the probe length.
- Ultrasonic Power Supplies for above-described single-probe systems are well optimized to deliver very high ultrasonic energy into a liquid load, being fully protected against all accidental and over-loading situations.





ower Draw Test: In Water				
Probe Submerged	50% Amplitude	100% Amplitude		
Full submerge:	1,000 W	1,500 W		
½ Submerge:	600 W	1,000 W		
½ Submerge:	600 W	1,000 W		
1/4 Submerge:	300 W	600 W		

What to order (minimal configuration): Converter, Booster, Probe, and Power Supply

COMPONENTS AND PARTS FOR HIGH POWER ULTRASONICS

<u>Ultrasonic cleaning transducers for use with conventional and wideband</u> ultrasonic cleaning baths

<u>Different Cleaning Transducers</u>

Ultrasonic cleaning transducers for high power ultrasonic systems including MMM multifrequency wideband sonic and ultrasonic technology.



Ultrasonic transducers (IBLT types)

- -Highest mechanical quality factor (highest efficiency and minimal heat dissipation)
- -Very low series resonance impedance (lower driving voltage), and very high parallel resonance impedance (low losses)
- -Stable and durable under severe working environment and elevated temperature
- -Made of high grade stainless steel, highest quality aluminum and high density PZT

Here are two of the most widely used, excellent qualities cleaning transducers (already sold in millions of pieces): 28 kHz and 40 kHz, 50 Watts:

28 kHz, cleaning transducers: MPI-C-28



Total axial length = 80 mm, Front mass diameter = 45 mm, h = 39 mm Back mass diameter = 35.5 mm, h = 19

Central operating frequency: 28 kHz Piezoceramic ring: OD = 35 mm, t = 5mm Continuous operating power: 50 Watts Best results will be achieved with MMM power supplies

Good for applications in MMM technology, and in constant frequency applications MPI-C-28 is the general use cleaning and liquid processing transducer

40 kHz, cleaning transducers: MPI-C-40



Total axial length = 48 mm, Front mass diameter = 50 mm, h = 19 mm Back mass diameter = 38.5 mm, h = 14 mm

Central operating frequency: 40 kHz Piezoceramic ring: OD = 38 mm, t = 5 mm Continuous operating power: 50 Watts Best results will be achieved with MMM power supplies

Good for applications in MMM technology, and in constant frequency applications MPI-C-40 is the general use cleaning and liquid processing transducer

Wideband, cleaning transducers: MPI-C-4090M & MPI-C-2575M



MPI-C-4090M & MPI-C-2575M, general use cleaning and liquid processing transducers

Good for applications in MMM technology, and in constant frequency applications MPI-C-4090M, operating frequency range without MMM: 40 to 90 kHz

MPI-C-4090M, operating frequency range without MMM: 40 to 90 kHz MPI-C-2575M, operating frequency range without MMM: 25 to 75 kHz

Continuous operating power (water loaded): 100 Watts
Best results will be achieved with MMM power supplies

MPI WELDING & HIGH POWER CONVERTERS

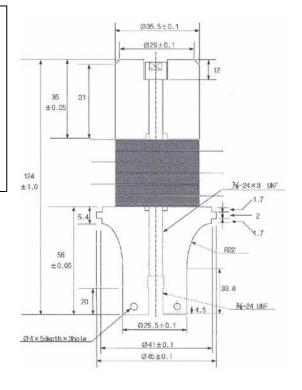
20 & 40 kHz welding Converters (MPI-3520-6PS and MPI-3540-2PS)

- -MPI-3520-6PS, 20 kHz, 1500 W
- -Total Length = 109 mm,
- -Piezoceramics OD = 35 mm, t = 5 mm
- -Piezoceramic thickness, t = 5mm
- -Aluminum-mass output diameter = 25.5 mm, h = 56 mm
- -Steel back mass diameter = 35.5 mm, h = 20.5 mm
- -Largest middle diameter = 45 mm
- -Threaded hole in aluminum mass = 3/8-24 UNF

 $f-r = f-s = 20.7 \text{ kHz } (3.7 \Omega)$

 $f-p = f-a = 23.42 \text{ kHz} (170 \text{ k}\Omega)$





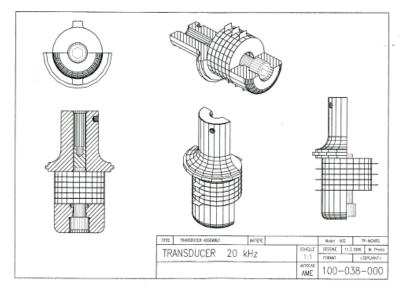


- -MPI-3540-2PS, 40 kHz, 500 W
- -Total Length = 62 mm,
- -Piezoceramics OD = 35 mm, t = 5 mm
- -Piezoceramic thickness, t = 5mm
- -Aluminum-mass output diameter = 25.5 mm, h = 31 mm
- -Steel back mass diameter = 35.5 mm, h = 20.5 mm
- -Largest middle diameter = 39 mm
- -Threaded hole in aluminum mass = M8

 $f-r = f-s = 38.05 \text{ kHz } (6 \Omega)$

 $f-p = f-a = 41.27 \text{ kHz} (290 \text{ k}\Omega.)$

For larger orders certain non-essential dimensions can be modified All converters are silicone surface-coated Front aluminum mass: AL7075, Ultrasonics Grade Back mass: Stainless Steel 304





MPI-5020-6PS, 20 kHz, 3 kW, Without Housing

Optimized 502/932R, Branson Converter

BRANSON 502/932R, Typical Model Parameters Variations

	In Series Resonance	In Parallel Resonance		
	$C_{0p} \in [15.3 - 18.1] nF, \pm 3\%$	$C_{0s} \in [18.7 - 22.05]nF, \pm 3\%$		
Model Parameters for Non- Loaded Converter	$C_1 \in [3.92 - 4.05] nF,$	$C_2 \in [79 - 101.53] nF,$		
(Measured on the random,	$L_1 \in [17.53 - 18.7] \text{mH}$	$L_2 \in [570.50 - 747] \mu H$,		
standard-production-quality sample > 100 pcs. of	$\mathbf{R}_1 \in [1.75 - 4.6]\Omega, \pm 20\%$	$\mathbf{R}_{2} \in [94 - 250] \mathbf{K}\Omega, \pm 20\%$		
converters, taken after assembling)	$\mathbf{f}_1 \in [18435 - 18905]$ Hz, $\pm 0.5\%$	$\mathbf{f}_2 \in [20635 - 20912]$ Hz, $\pm 0.5\%$		
	$\mathbf{Q_{m01}} \in \langle \mathbf{Q_{m01}} \rangle \pm 20\%$	$\mathbf{Q_{m02}} = \left\langle \mathbf{Q_{m02}} \right\rangle \pm 20\%$		





Protected Flex-Housing: MPI-5020S-6PS

IP 65 & NEMA 4 compliant (both Converter and Connector)
Good for single frequency and broad band operating regimes (MMM)
Large mounting area, Flex-housing, Watertight, Shock-resistant

CHARACTERISTICS:

- -MPI-5020-6PS and MPI-5020s-6PS, 20 kHz, 3000 W
- -Total Length = 117 mm,
- -Piezoceramics OD = 50 mm,
- -Piezoceramic thickness, t = 5mm
- -Aluminum-mass output diameter = 38 mm, h = 61 mm
- -Largest middle diameter (AL mass) = 69 mm
- -Steel back mass diameter = 51 mm, h = 23.5 mm
- -Threaded hole in aluminum mass = ½", UNF20

f-r = f-s = 18.76 kHz (2.6 Ω)

 $f-p = f-a = 20.77 \text{ kHz} (90 \text{ k}\Omega)$

Fully compatible with 502 Branson models, 20 kHz, 3 kW

All converters are silicone surface-coated

Front aluminum mass: AL7075, Ultrasonics Grade

Back mass: Stainless Steel 304

In MMM applications applicable for carrier frequencies from 10 kHz to 30 kHz

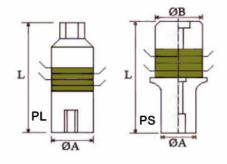
Applications: Extruders, Wires & Tubes Drawing, Atomizers, Liquid Alloys Treatment, Defoaming, Mixers, Sonochemical Reactors, Waste Waters Processing, Supercritical, Liquid CO-2 Reactors, Extractions, MMM Cutting, Degassing, Clamp-On Systems...

High Power Converters Gallery



Different Welding Transducers





Specification for ordering

CONVETRER TYPE	RESONANT FREQUENCY		STATIC CAPACITANCE	RADIATING SURFACE DIAMETER	TOTAL LENGTH	MAX OPERATING POWER
	kHz	Max Ω	pF	TAP	mm	watt
5020-4PL	19.8 +/-0.3	10	13000 +/-15%	M18, P1.5	125.3	1,400
5020-4PS	19.6 +/-0.3	10	13000 +/-15%	M18, P1.5	114.3	1,500
6015-4PL	14.8 +/-0.2	10	12000 +/-15%	M20, P1.5	161.8	1,800
6015-4PS	14.7 +/-0.2	10	12000 +/-15%	U.N.F	148.3	2,200
70150-4PL	14.8 +/-0.2	8	17000 +/-15%	M24, P1.5	163.6	2,400
3020-2PL	19 +/-1	100	2500 +/-10%	M10, P1.0	131.2	300
3020-2PLF	19 +/-1	100	2500 +/-10%	M10, P1.0	131.2	300
3028-2PL	28 +/-1	30	2500 +/-10%	M10, P1.0	91.5	200
3028-2PS	28 +/-1	30	2500 +/-10%	M8, P1.25	95.4	200
3028-2PLF	28 +/-1	30	2500 +/-10%	M10, P1.0	93	200
4427-4TPL	27 +/-1	20	7600 +/-10%	M12, P1.0	107	400
3540-2PS	38 +/-1	20	3800 +/-10%	M8, P1.0	61.5	200
3550-2PL	50 +/-1	50	2300 +/-10%	M10, P1.0	48	200
1560-2PL	60 +/-2	100	500 +/-15%	-	84	100
2030-4TPL	27 +/-1	60	3400 +/-10%	M6, P1.0	86.3	300